

Safe Harbor Statement

- The prospective statements released or mentioned in this presentation are based on our company's data as well as the current situation.
- The forward-looking statements contained in this presentation are affected by risks, uncertainties, and people's inferences. As a result, actual results may differ materially from those in the forward-looking statements. There are various factors that can affect our prospective statements, including but not limited to the increasing cost of raw materials, market demands, changes of policies or financial situations, and risks that our company cannot control.
- Our company makes no representation or warranty, whether explicitly or implied, as to the accuracy, completeness or reliability of these forward-looking statements, nor do the statements represent a complete description of our company, the current situation, or further important developments. Our statements on future outlook represent our company's views regarding the future and the data. Our company does not guarantee the accuracy of the data nor undertake any obligation to update or correct any forward-looking statements, whether as a result of new information or future events.
- No third party may use the presentation and its contents without our company's written permission.

1



Stock code: 6716

The most reliable partner for customers



應廣科技股份有限公司

PADAUK Technology Co., Ltd.

Investor Conference 2020-08-11

Senior Project Manager of Sales Dept., Jeff Lee Manager of Finance and Accounting Dept., Edward Liao



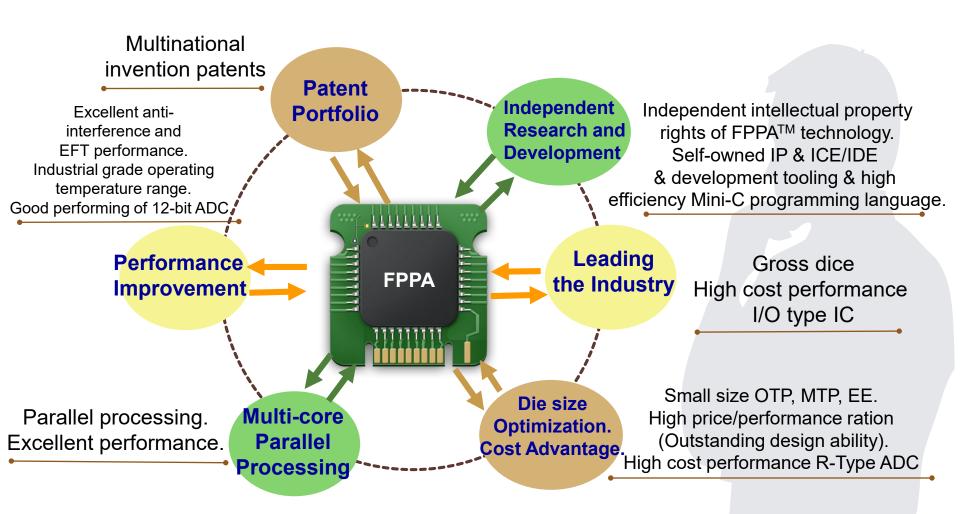
Company Profile



- Date of incorporation: February 2005.
- Location: Hsinchu, Taiwan.
- Paid-in Capital: NT 221,800 thousand.
- Total Employees: 58 (end of July 2020)
- Main business: Microcontroller IC design and sales.



Research and Development Core



World-class microprocessor core — FPPATM

Source: https://zh.pngtree.com



Main Products and Applications

I/O Type

Consumer electronics MCU

Home monitoring Brain game

2.4 GHz wireless

network

Power bank

Remote control

A/D Type

Smart home appliances MCU

Home appliances

Touch Microcontroller

Electric toothbrush

Atomizer

Bluetooth headset

BLDC Type

Smart cooling fan MCU

Server
4G/5G Cell site
Gaming computer











I/O Type—Consumer Electronics MCU

- Highly integrated SOC (System On Chip) MCU, widely used in consumer products.
- Highly competitive, price-oriented.
- From 2014 to 2018, 100K dice in 8" Wafer leading the industry.
- In 2019, 150K dice in 8" Wafer once again leading the industry.









PADAUK A/D Type—Smart Home Appliances MCU

- Highly integrated SOC (System On Chip) MCU, mostly with ADC and touch, used in home appliances.
- ADC Can detect living environment conditions, make products smarter.
- Touch products have a sense of fashion, are the first choice of home appliances.
- Deeply cultivate the TWS application market, provide a complete solution for ear detection and gesture recognition.
- Touch products successfully obtained CS 10V certification, developing in the home appliance market.
- Stable production quality. Durability is the key.









BLDC Type—Smart Cooling Fan MCU

- Server, 4G/5G Cell site, Mining machine cooling fan microcontroller unit.
- IoT and cloud network data volume is growing exponentially. Drive the server data processing capacity and increase the demand for server cooling fans.
- Products require high reliability, long operating life, and high delivery yield.
- One of the main suppliers in the market.
- Introduced a chip that meets the specifications of the new generation Smart Fan In 2019.





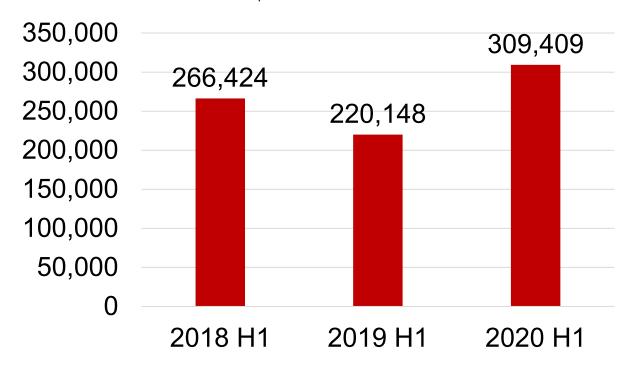






Total Revenues

Unit: in thousands of NT\$



Item	2018 H1	2019 H1	2020 H1
Total Revenues	266,424	220,148	309,409

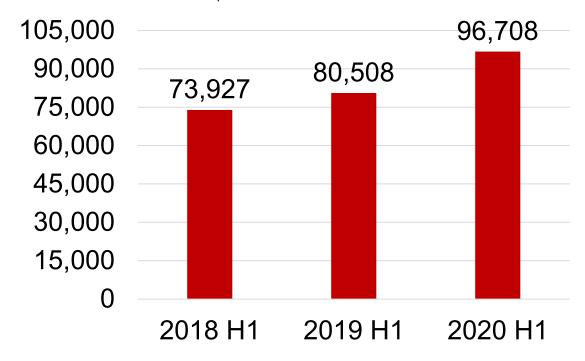
Growth Rate 40.55%

Revenue hit a record high in the same period.



Revenues —I/O Type

Unit: in thousands of NT\$



Item	2018 1H	2019 1H	2020 1H
Revenues — I/O Type	73,927	80,508	96,708

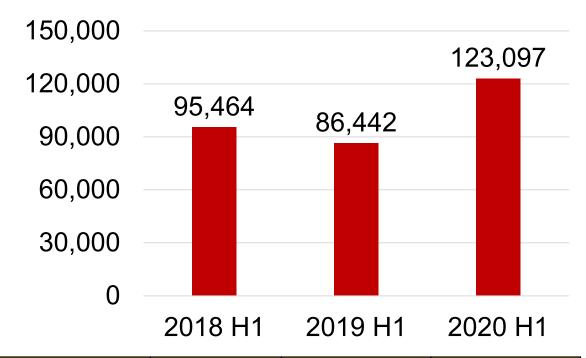
Growth Rate	
20.12%	

 Introduced new product PMS150G (150K dice in 8" Wafer) in .



Revenues -A/D Type

Unit: in thousands of NT\$



Item	2018 1H	2019 1H	2020 1H
Revenues — A/D Type	95,464	86,442	123,097

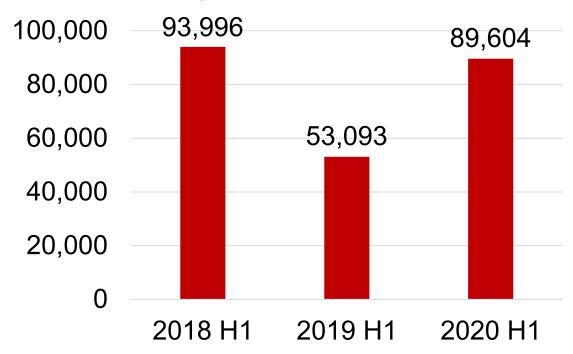
Growth Rate 42.40%

 Benefit from the epidemic, demand for pan-health products surges.



Revenues —BLDC Type

Unit: in thousands of NT\$



Item	2018 1H	2019 1H	2020 1H
Revenues -BLDC Type	93,996	53,093	89,604

Growth Rate 68.77%

- Bit-coin market demand surges in 2018.
- Server continues to grow substantially in 2020.





Product Outlook- Touch

Consumer

- Bluetooth headset
- Interactive toys
- Night light

Home Appliances

- Table lamp
- Fill light mirror

Non-contact Sensing

- Faucet
- Electric door switch
- Gesture sense kitchen light











股票代號:6716

Product Outlook- BLDC Type

Brushless Motor Control

- Fascia Gun
- Exhaust fan
- Floor fan
- Ceiling fan

Cooling Fans Continue to Grow

- Server
- 5G Implementation











Financial Results

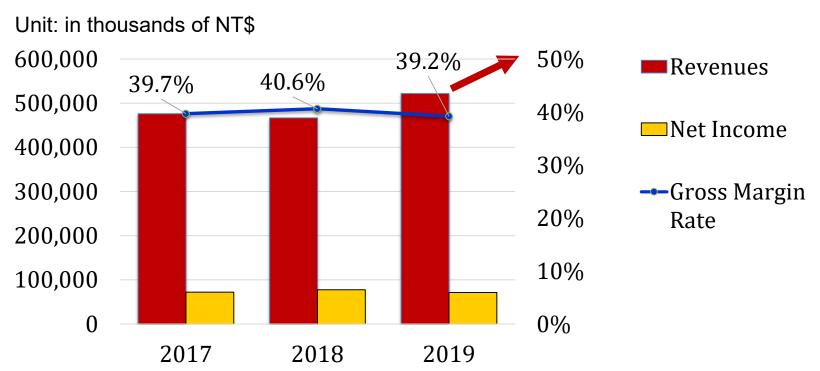








Yearly Operating Results



Yearly Operating Results	2017	2018	2019	2020H1
Revenues	476,186	466,756	521,678	309,409
Net Income	72,156	77,489	71,420	51,796
Gross Margin Rate	39.7%	40.6%	39.2%	41%
EPS (NT Dollars)	4.2	3.96	3.57	2.44



Dividend Policy

Items	2017	2018	2019
EPS	4.2	3.96	3.57
Cash dividends per share	2.3	3.0	3.0
Stock dividends per share	1.2	-	-
Dividends per share	3.5	3.0	3.0
Payout Ratio	83%	76%	84%
Cash Dividend Payout Ratio	55%	76%	84%



2020 H1 Financial Results YoY

Unit: in thousands of NT\$

Items	2019H1		Year 2019		2020H1		Growth Rate
	Amount	%	Amount	%	Amount	%	(%)
Revenues	220,148	100%	521,678	100%	309,409	100%	41%
Gross Profit	79,719	36%	204,499	39%	127,388	41%	60%
Operating Income	25,385	11%	86,084	16%	58,742	19%	131%
Income Before Tax	31,391	14%	82,328	16%	60,099	19%	91%
Net Income	24,623	11%	71,420	14%	51,796	17%	110%
Gross Margin Rate	36%	-	39%	-	41%	-	-
EPS (NT Dollars)	1.23	-	3.57	-	2.44	-	-



2020 Q2 Financial Results QoQ

Unit: in thousands of NT\$

Items	2020Q1		2020Q2		Growth Rate	
	Amount	%	Amount	%	(%)	
Revenues	126,854	100%	182,555	100%	44%	
Gross Profit	50,003	39%	77,385	42%	55%	
Operating Income	15,159	12%	43,583	24%	188%	
Income Before Tax	16,776	13%	43,323	24%	158%	
Net Income	13,421	11%	38,375	21%	186%	
Gross Margin Rate	39%	-	42%	-	-	
EPS (NT Dollars)	0.66	-	1.73	-	-	



PADAUK Technology Co., Ltd.



THANK YOU!

